

Annual Performance Report 2023

VISION CHARTER SCHOOL

Mission Statement: To create well educated, respectful citizen leaders in a K-12th grade College Prep Science and Art School.

School Information	Annual Report FY2022-2023	Current: FY 2023-2024
Board Chair/President	David Snow	David Snow
Treasurer	Andrea Busmann	Andrea Busmann
Secretary	Tracie Wood	Tracie Wood
Executive Director	Wendy OldenKamp	Wendy Oldenkamp
Administrator	Heather Burton	Heather Burton
Business Manager	Amy Siddoway	Amy Siddoway
School Location/Phone	19291 Ward Rd., Caldwell, ID 83605	208-455-9220

Table of Contents

Introduction
School Overview
Annual Snapshot
Academic Outcomes
Math Proficiency & Math Growth
ELA Proficiency & ELA Growth
Literacy Proficiency
College & Career Readiness 4YR ACGR
Historical Performance
Operational Outcomes: Board Stewardship
Governance Structure
Governance Oversight
Governance Compliance
Operational Outcomes: Management
Student Services
Data Security and Information Technology
Facility & Services
Operational Compliance
Historical Performance
Financial Outcomes
Near Term Measures
Sustainability Measures
Historical Performance
Contact Us

Introduction

COMPLIANCE/AUTHORITY:

Charter schools in Idaho operate on 5-year terms as defined in a Performance Certificate executed between the school's board and its authorizer. In addition, <u>I.C. §33-5209A</u> and <u>I.C. §33-5209C</u> require that every certificate include a framework describing the expectations the school must meet in order to earn a next operational term. It also requires that charter school authorizer's complete performance reports for the schools they oversee each year. The annual performance report serves the following purposes:

- 1. To provide transparent information about charter school quality to the public;
- 2. To ensure charter school boards have access to clear expectations and;
- 3. To inform mid-term authorizing decisions.

RENEWAL (I.C. §33-5209B)

At the end of each 5-year operating term, each school's performance certificate is considered for renewal. As this school's operating contract expires on <u>June 30th, 2024</u>, this report directly impacts the school's renewal recommendation. The authorizer is required to consider the following when making renewal decisions: all annual performance reports issued during the current performance certificate term, the school's current financial status, and any application materials submitted by the school. Renewal decisions must be made prior to <u>March 15th, 2024</u>. Please see the <u>Renewal Guidance</u> document for more information on the renewal process.

• PERFORMANCE REPORT APPLICATION:

• Each measure included in the IPCSC's framework has a meets standard benchmark. If this school meets standard on all measures of the framework as reflected in the most recent years Annual Performance Report the school is guaranteed renewal. If the school does not meet standard on one or more measures of the school's operating contract, it may be conditionally renewed or non-renewed.

**Outcomes on this report inform high-stakes decisions, schools are encouraged to use this information to support their strategic planning efforts each year. **

IPCSC RESOURCES

SCHOOL RESOURCES

IPCSC Performance Framework

IPCSC Renewal Guidance

IPCSC Schools

Vision Performance Certificate

Vision Annual Report Page

Current Certificate Term: 2019-2024

School Overview

Model:	Classical
Enrollment Capacity:	910
Grades Served:	K-12 th Grade

Key Design Elements:

• Arts and Sciences: Language arts, fine arts, and science will be emphasized at all grade levels. Students will acquire and apply knowledge.

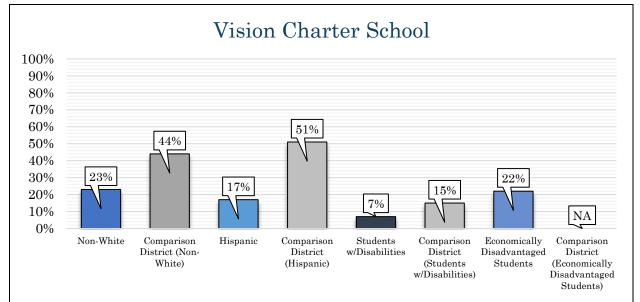
• Character and Leadership Development: Character development is considered a fundamental purpose of education and will be fostered through a child-centered educational model built on high behavioral and academic expectations. The comprehensive character education plan will tap into each child's innate need to know boundaries while protecting his/her dignity.

• Small School Environment: The school will provide a small, safe educational setting in which students and faculty know each other personally.

• Music Training: Elementary students will be taught basic keyboarding through general music courses. A music curriculum for older students will focus on the development of fundamental musician skills, while also exposing students to local musical heritage and culture.

• Second Language: Students in all grades will be exposed to a second language, with a primary emphasis on Spanish.

An Enriched Curriculum for All Students: An enriched, gifted and talented curriculum will be offered for all students. At the high school level, advanced or college credit level courses will be available for all core subjects.



2023 DEMOGRAPHIC SUMMARY:

IPCSC Annual Report 2023 FINAL

2022-2023 ANNUAL SNAPSHOT: ACADEMICS

Schools are encouraged to use this information for strategic planning and to ensure that any identified weaknesses are addressed in advance of renewal consideration.

RATING DOES NOT MEET APPROACHES MEETS EXCEEDS NOT RATED DUE TO LEGEND STANDARD STANDARD STANDARD PANDEMIC

ACADEMIC OUTCOMES:					
Math Proficiency	51%	Exceeds Standard			
Math Growth	55%	Exceeds Standard			
ELA Proficiency	68%	Exceeds Standard			
ELA Growth	74%	Exceeds Standard			
Literacy Proficiency	Fall IRI:74% Spring IRI: 82%	Exceeds Standard			
College & Career Readiness 4Yr ACGR		Choose an item.			

Comments:

College & Career outcomes are unavailable at this time and will be evaluated when the data is publicly released.

2022-2023 ANNUAL SNAPSHOT-OPERATIONS

Schools are encouraged to use this information for strategic planning and to ensure that any identified weaknesses are addressed in advance of renewal consideration.

RATING	DOES NOT MEET	APPROACHES	MEETS	EXCEEDS	NOT RATED DUE TO
LEGEND	STANDARD	STANDARD	STANDARD	STANDARD	PANDEMIC

OPERATIONAL OUTCOMES: BOARD STEWARDSHIP				
Governance Structure	Exceeds Standard			
Governance Oversight	Exceeds Standard			
Governance Compliance	Exceeds Standard			

OPERATIONAL OUTCOMES: MANAGEMENT			
Student Services	Exceeds Standard		
Data Security/Transparency	Exceeds Standard		
Facility & Services	Exceeds Standard		
Operational Compliance Exceeds Standard			

Comments:		

2022-2023 ANNUAL SNAPSHOT-FINANCIAL

Schools are encouraged to use this information for strategic planning and to ensure that any identified weaknesses are addressed in advance of renewal consideration.

RATINGDOES NOT MEETLEGENDSTANDARD	APPROACHES STANDARD	MEETS STANDARD	EXCEEDS STANDARD	NOT RATED DUE TO PANDEMIC		
FINANC	FINANCIAL OUTCOMES: NEAR TERM MEASURES					
Current Ratio	5.32		Exceeds Stan	dard		
Unrestricted Days Cash	245	Exceeds Standard		dard		
Default	None	Exceeds Standard		dard		
Enrollment Variance	103%		Exceeds Stan	dard		

FINANCIAL OUTCOMES: SUSTAINABILITY MEASURES			
Total Margin	9.5%	Meets Standard	
Multi-Year Cash Flow	\$1,623,356	Exceeds Standard	
Debt Service Coverage Ratio	2.65	Exceeds Standard	
Debt Asset Ratio	0.56	Exceeds Standard	
Financial Compliance	Yes	Exceeds Standard	

Comments:

Academic Outcomes

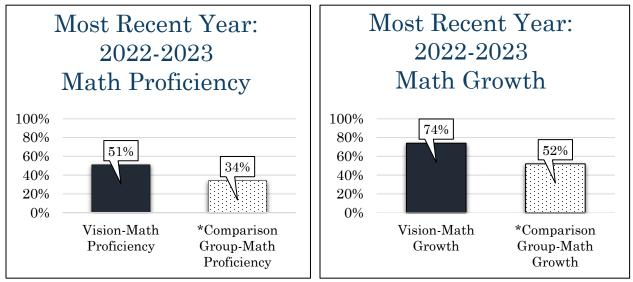
MATH PROFICIENCY & MATH GROWTH

Why This Matters:

The IPCSC must determine whether the academic performance at the school represents a favorable return on the investment of public dollars. For context, the IPCSC considers the school's performance in relation to other educational choices available to families. A school that performs as well or better than the average of its comparison group on the statewide mathematics assessment (ISAT) meets the IPCSC standard on both the math proficiency and math growth measures.

If this standard is not yet met, the school should focus its strategic planning on improving mathematics achievement outcomes to ensure the school will earn a next operational term. If the standard is met, strategic planning may focus on whatever data points will best establish and sustain an exemplary school of the specific model for which the school is chartered.

Comparison Group: Vallivue School District (139) & Caldwell School District (132)



RATING	DOES NOT MEET	APPROACHES	MEETS	EXCEEDS	NOT RATED DUE TO
LEGEND	STANDARD	STANDARD	STANDARD	STANDARD	PANDEMIC

*Please see the <u>Performance Framework Rubrics</u> for details regarding how each measure is rated.

MEASURE	PROFICIENCY RATING	APPLICABLE RUBRIC DESCRIPTION
MATH PROFICIENCY	Exceeds Standard	The school's proficiency rate is greater than one standard deviation above the mean of the identified comparison group.

MEASURE	GROWTH RATING	APPLICABLE RUBRIC DESCRIPTION
MATH GROWTH	Exceeds Standard	The % of students in grades 3-8 who did not achieve proficiency on the current year's assessment but who did make adequate growth toward proficiency is greater than one standard deviation above the mean of the identified comparison group.

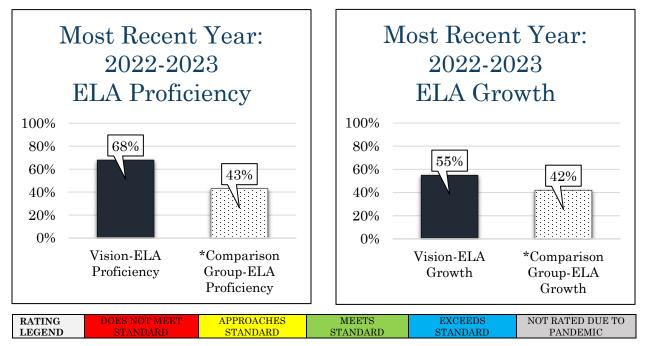
<u>Academic Outcomes</u> ELA PROFICIENCY & ELA GROWTH

Why This Matters:

The IPCSC must determine whether the academic performance at the school represents a favorable return on the investment of public dollars. For context, the IPCSC considers the school's performance in relation to other educational choices available to families. A school that performs as well or better than the average of its comparison group on the statewide ELA assessment (ISAT) meets the IPCSC standard on both the ELA proficiency and ELA growth measures.

If this standard is not yet met, the school should focus its strategic planning on improving these outcomes to ensure the school will earn a next operational term. If the standard is met, strategic planning may focus on whatever data points will best establish and sustain an exemplary school of the specific model for which the school is chartered.

Comparison Group: Vallivue School District (139) & Caldwell School District (132)



*Please see the Performance Framework Rubrics for details regarding how each measure is rated.

MEASURE	PROFICIENCY RATING	APPLICABLE RUBRIC DESCRIPTION
ELA PROFICIENCY	Exceeds Standard	The school's proficiency rate is greater than one standard deviation above the mean of the identified comparison group

MEASURE	GROWTH RATING	APPLICABLE RUBRIC DESCRIPTION
ELA GROWTH	Exceeds Standard	The % of students in grades 3-8 who did not achieve proficiency on the current year's assessment but who did made adequate growth toard proficiency is greated than one standard deviation abvoe the mean of the identified comparison group.

IPCSC Annual Report 2023 FINAL

Vision Charter School

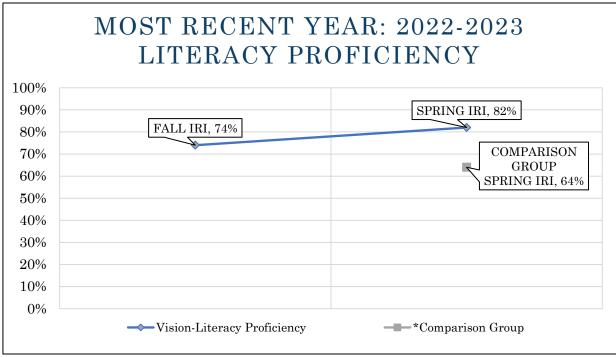
Academic Outcomes

Why This Matters:

The IPCSC must determine whether the academic performance at the school represents a favorable return on the investment of public dollars. For context, the IPCSC considers the school's performance in relation to other educational choices available to families. A school that performs as well or better than the average of its comparison group on the spring statewide literacy assessment (IRI) meets the IPCSC standard. Alternatively, a school that did not perform as well or better than its comparison group on the spring assessment, but that did improve its outcome by at least 10% from fall to spring, also meets standard.

If this standard is not yet met, the school should focus its strategic planning on improving these outcomes to ensure the school will earn a next operational term. If the standard is met, strategic planning may focus on whatever data points will best establish and sustain an exemplary school of the specific model for which the school is chartered.

Comparison Group: Vallivue School District (139) & Caldwell School District (132)



RATING	DOES NOT MEET	APPROACHES	MEETS	EXCEEDS	NOT RATED DUE TO
LEGEND	STANDARD	STANDARD	STANDARD	STANDARD	PANDEMIC
*Please see the Denfermance Fromework Publics for details remending how each measure is reted					

*Please see the Performance Framework Rubrics for details regarding how each measure is rated.

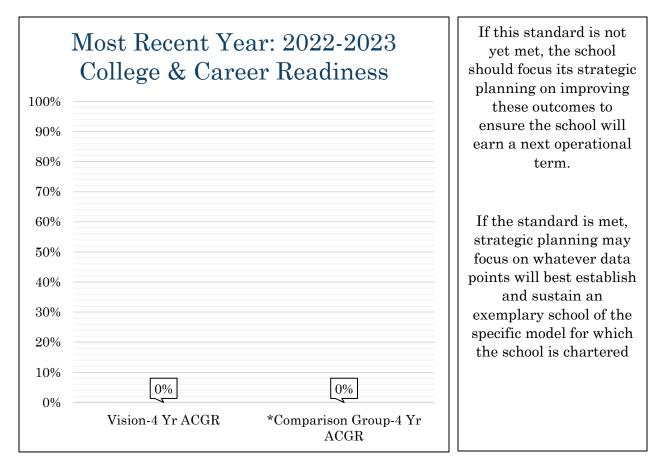
MEASURE	PROFICIENCY RATING	APPLICABLE RUBRIC DESCRIPTION
LITERACY PROFICIENCY	Exceeds Standard	The school's proficiency rate on the SPRING administration of the statewide literacy assessment is greater than one standard deviation above the mean of the identified comparison group.

<u>Academic Outcomes</u> COLLEGE & CAREER READINESS

Why This Matters:

The IPCSC must determine whether the academic performance at the school represents a favorable return on the investment of public dollars. For context, the IPCSC considers the school's performance in relation to other educational choices available to families. A school with a 4-year graduation rate equal to or greater than the average of its comparison group meets the IPCSC standard.

Comparison Group: Vallivue School District (139) & Caldwell School District (132)



RATING	DOES NOT MEET	APPROACHES	MEETS	EXCEEDS	NOT RATED DUE TO
LEGEND	STANDARD	STANDARD	STANDARD	STANDARD	PANDEMIC
*Please see the Performance Framework Publics for details regarding how each measure is reted					

*Please see the <u>Performance Framework Rubrics</u> for details regarding how each measure is rated.

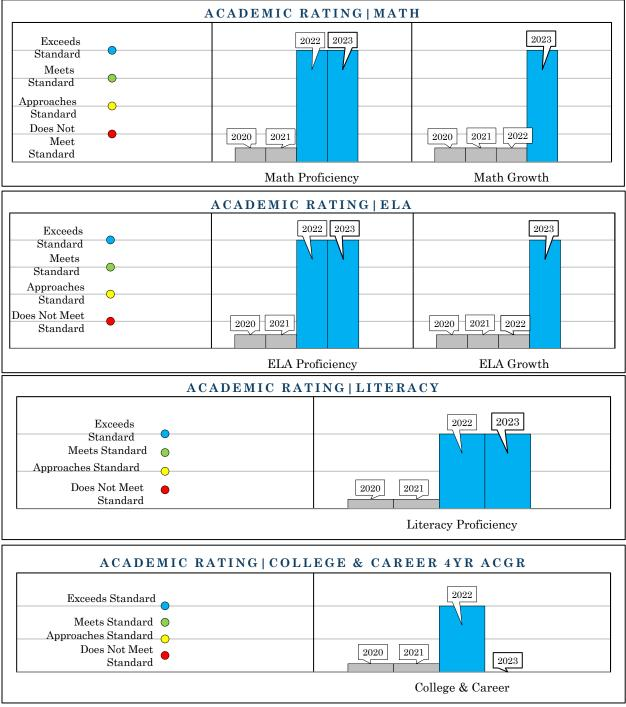
MEASURE	COLLEGE & CAREER RATING	APPLICABLE RUBRIC DESCRIPTION
College & Career Readiness	Choose an item.	Choose an item.

Historical Performance: Academics

The charts below provide an overview of a school's performance throughout their current (5) year certificate term. Schools are encouraged to consider how this data might be used to drive strategic planning as the school approaches its next renewal decision.

*During the 2019-2020 & 2020-2021 school years academic ratings were waived by the IPCSC due to the pandemic's impact on academic data. In the charts below, you will find these years have a <u>grayed-out</u> rating bar.

*Growth data and ratings were unavailable for the FY20, FY21 & FY22 school year, and grayed out in the chart below.



IPCSC Annual Report 2023 FINAL

Operational Outcomes BOARD STEWARDSHIP

Why This Matters:

At the highest level, the success of a charter school is driven by the ability of its governing board to govern effectively. The measures in this section help identify the strengths and challenges faced by the school's board. *Please see the <u>Performance Framework Rubrics</u> for details regarding how each measure is rated.

RATING	DOES NOT MEET	APPROACHES	MEETS	EXCEEDS	NOT RATED DUE TO
LEGEND	STANDARD	STANDARD	STANDARD	STANDARD	PANDEMIC

Standard Rating: Exceeds Standard			
Governance Structure Measure	Data/Evidence Source		
The board bylaws are compliant with ID law.	Most recently reviewed Bylaws 7/01/2023 *Please provide an updated to copy to IPCSC staff if any amendments have been made since this review date.		
The school's articles of incorporation are current.	Most recently updated on 5/5/2023.		
The board does operate in compliance with its bylaws.	*No instances of non-compliance documented.		
Investigations were not conducted into ethical behavior or conflict of interest regarding any board director this year.	*No instances of non-compliance documented.		
The board did not experience Open Meeting Law violations that needed to be cured this year.	*Annual Desk Audit No instances of non-compliance documented.		
Comments/ Context:			

Standard Rating: Exceeds Standard				
Governance Oversight Measure	Data/Evidence Source			
The board did review academic data in a timely and thorough manner.	*Annual Desk Audit No instances of non-compliance documented.			
The board did review financial reports in a timely and thorough manner.	*Annual Desk Audit No instances of non-compliance documented.			
The board did maintain compliant policies.	*Annual Desk Audit No instances of non-compliance documented.			
The board did engage in strategic planning.	*Annual Desk Audit No instances of non-compliance documented.			
The board did conduct a compliant evaluation of their school leader or management organization.	*Annual Desk Audit No instances of non-compliance documented.			
Comments/ Context:				

Standard Rating: Exceeds Standard			
Governance Compliance Measure	Data/Evidence Source		
The IPCSC did not issue courtesy letters to the school noting compliance concerns this year.	*No instances of non-compliance documented.		
Another investigative body was not notified of concerns at this school this year.	*No instances of non-compliance documented.		
Comments/ Context:			

Operational Outcomes MANAGEMENT

Why This Matters:

The systems and structures that support school operations are an important part of the school's overall success. The measures in this section help identify the strengths and challenges that impact the school's day-to-day operations.

RATING LEGEND	DOES NOT MEET STANDARD	APPROACHES STANDARD	MEETS STANDARD	EXCEEDS STANDARD	NOT RATED DUE TO PANDEMIC	
Standard Rating: Exceeds Standard						
Student Ser	rvices		D	Data/Evidence Source		
The school's English Language Learners program is in good standing.			*No insta	*No instances of non-compliance documented.		
The school's Special Education program is in good standing.			*No insta	nces of non-complia	ance documented.	
The school's college and career readiness program is in good standing.			Continu	Continuous Improvement Plan 2022-2023 Reviewed on: 11/6/2022		
The school's Federal Programs is in good standing			*No insta	*No instances of non-compliance documented.		
Comments/ Context:						

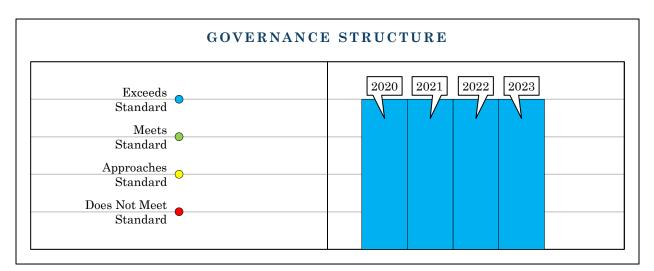
Standard Rating: Exceeds Standard			
Data Security and Information Transparency	Data/Evidence Source		
The school's website is compliant and updated appropriately.	*No instances of non-compliance documented.		
The school did not experience issues involving data security this year.	*No instances of non-compliance documented.		
The school did not experience compliance issues with public records requests.	*No instances of non-compliance documented.		
Comments/ Context:			

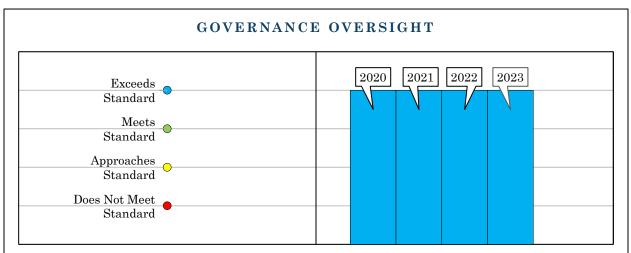
Standard Rating: Exceeds Standard			
Facility and Services	Data/Evidence Source		
The school's occupancy certificate is current.	*No instances of non-compliance documented.		
Safety inspections and evacuation drills are	Fire Inspection: 3/2/2023		
compliant.	Health Inspection: 7/8/2023		
	Building Inspection: 7/15/2022		
The school does provide daily transportation for	*No instances of non-compliance documented.		
students.	No instances of non-compliance documented.		
The school does provide a National School Lunch	*No instances of non-compliance documented.		
Program.	no instances of non-compliance documented.		
Comments/ Context:			

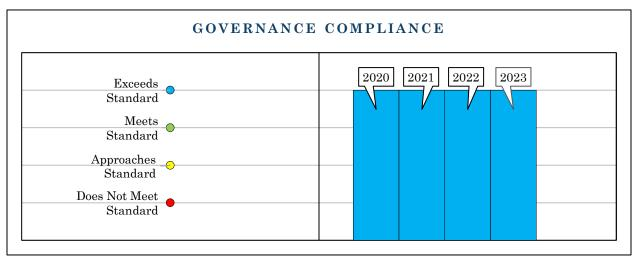
Standard Rating: Exceeds Standard			
Operational Compliance	Data/Evidence Source		
Required reports were submitted accurately and on time.	*No instances of non-compliance documented.		
The enrollment process is compliant.	*No instances of non-compliance documented.		
The teachers are properly credentialed.	*No instances of non-compliance documented.		
Corrective action plans were not issued by the SDE this year.	*No instances of non-compliance documented.		
Comments/ Context:			

Historical Performance: Board Stewardship Measures

The charts below provide an overview of a school's performance throughout their current (5) year certificate term. Schools are encouraged to consider how this data might be used to drive strategic planning as the school approaches its next renewal decision.



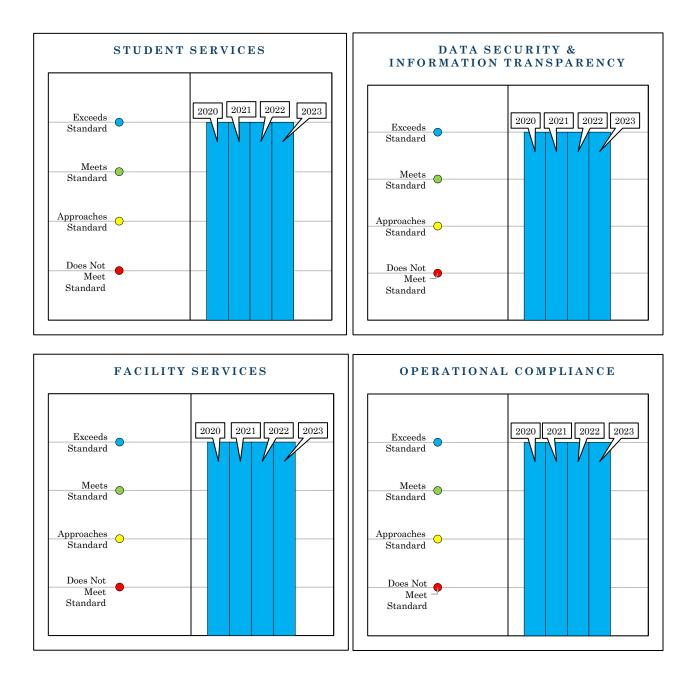




IPCSC Annual Report 2023 FINAL

Historical Performance: Management Measures

The charts below provide an overview of a school's performance throughout their current (5) year certificate term. Schools are encouraged to consider how this data might be used to drive strategic planning as the school approaches its next renewal decision.



Financial Outcomes NEAR TERM MEASURES

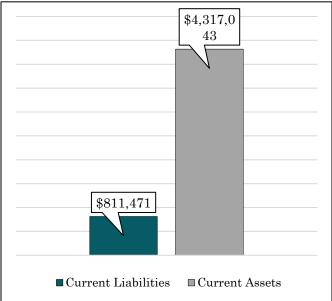
These measures evaluate whether a school is likely to meet its financial obligations in the next year. Data sources include but are not limited to the school's fiscal audit, state agency reporting, and school reporting requirements.

*Please see the <u>Performance Framework Rubrics</u> for details regarding how each measure is rated.

RATING	DOES NOT MEET	APPROACHES	MEETS	EXCEEDS	NOT RATED DUE TO
LEGEND	STANDARD	STANDARD	STANDARD	STANDARD	PANDEMIC

Current Ratio

The school has a current ratio of more than 1.5.	Current Ratio: 5.32	Exceeds Standard
--	---------------------	------------------



Why This Matters:

Current Ratio is a comparison of a school's financial obligations due within one year (current liabilities) to the cash and investments held by the school (current assets).

A school with more assets than liabilities (a Current Ratio greater than 1.0) would be able to meet its financial obligations for the next year without relying on future revenue.

A school with more liabilities than assets (a Current Ratio of less than 1.0) is dependent on revenue it has not yet received to meet existing financial obligations.

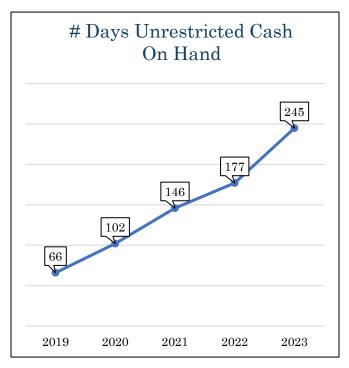
Unrestricted Days Cash

The school has more than 60 days cash on hand.	245 Days	Exceeds Standard
--	----------	------------------

Why this Matters:

This measure estimates a school's average daily cost of operations and considers the number of days a school could operate using only its available cash and investments.

A school with at least 60 days cash on hand would be able to meet its immediate financial obligations with available cash, buying the time it might take to access other current assets. Occasionally, a planned purchase may decrease this number temporarily. In those cases, 30-60



days cash on hand with an upward trend is acceptable. A school with less than 15 days cash on hand is in financial distress and is at risk of automatic closure.

<u>Default</u>

The school has met all financial obligations for at least 3 consecutive years.

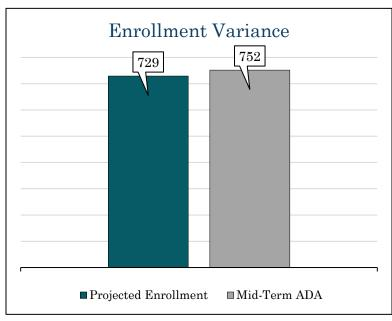
Why this Matters:

This measure identifies whether a school has defaulted on any of its financial obligations. Default can mean many things. Examples of default include: paying bills late, failing to make payroll, or inaccurately filing reports required for funding. Default can also include a failure to meet any additional requirements of long-term debt as established by the lender (such as meeting a specific enrollment target or maintaining a greater amount of cash on hand than the IPCSC requires).

Any act of default can result in disruption of services, loans being called due, or funding that is inaccurate or withheld.

Enrollment Variance

The school has maintained at least 95% of its projected enrollment for at least 3 consecutive years.	Enrollment Variance: 103%	Exceeds Standard
--	------------------------------	------------------



Why this Matters:

The Enrollment Variance measure considers what percentage of a school's projected enrollment was achieved. As the majority of a public school's funding is generated by student enrollment, this measure reflects a school's ability to execute its budget to plan.

A school that achieves at least 95% of its projected enrollment will likely experience few bumps

and may make minor adjustments. A school that achieves less than 95% of projected enrollment is likely to face budget challenges requiring more significant budget amendments and may be in financial distress.

<u>Financial Outcomes</u> SUSTAINABILITY MEASURES

These measures help determine whether a school is likely to remain financially stable into the future. Data sources include but are not limited to the school's fiscal audit, state agency reporting, and school reporting requirements. *Please see the <u>Performance Framework</u> <u>Rubrics</u> for details regarding how each measure is rated.

RATING	DOES NOT MEET	APPROACHES	MEETS	EXCEEDS	NOT RATED DUE TO
LEGEND	STANDARD	STANDARD	STANDARD	STANDARD	PANDEMIC
Total N	<u>Margin</u>				

The school's aggregated 3-year total margin is positive and the most recent	CY Total Margin: 9.5%	Meets Standard
0	3-Year Aggregated: 4.5%	

Why this Matters:

The Total Margin compares a school's total revenue to its net income. Specifically, this measure identifies what percentage of a school's total revenue in a given year was not expended during that year. A school with a positive total margin spent less than it brought in. That is, the school is living within its means and can plan for future purchases and investments.

An occasional negative total margin may indicate that a planned or necessary purchase has taken place. This is not necessarily a negative indicator. However, if the Total Margin is chronically negative or severe decreases appear, the school may be in financial distress. Aggregating this margin over three years helps to identify these long-term trends.



Comments/Context:

*For the purposes of this calculation, pension liability is excluded from the school's net income.

Cash Flow

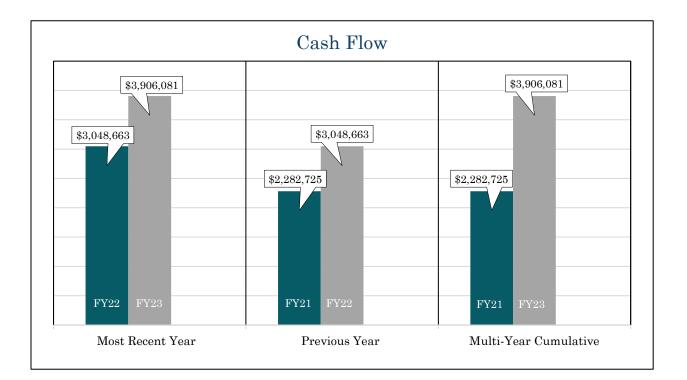
The school's multi-year cumulative cash flow has been positive and the most recent year's cash flow has been positive for at least 3 consecutive years.	Most Recent Year: \$857,418 Previous Year: \$765,938 Multi-Year: \$1,623,356	Exceeds Standard
--	--	------------------

Why this Matters:

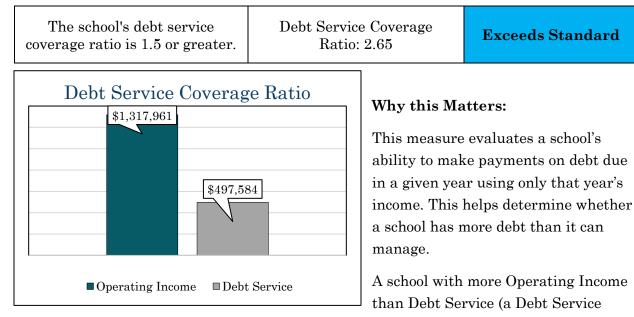
The Cash Flow measure considers the change in a school's cash balance over time. A school with a positive cash flow is increasing its reserves and is likely able to fund future projects and purchases.

A school with a negative cash flow is using its existing reserves to fund general operations and is not likely to have the financial flexibility to fund future plans.

A multi-year cumulative cash flow helps to identify long-term trends.

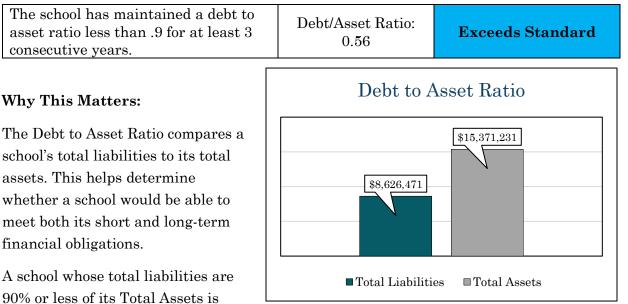


Debt Service Coverage Ratio



Coverage Ratio greater than 1) can meet the financial obligations of their debt. A school with more Debt Service than Operating Income (a ratio of less than 1) is reliant on either reserves or revenues anticipated in future years to meet its debt obligations.

Debt to Asset Ratio



likely to be able to repay all short-term debts and still manage to set its long-term affairs in order in a worst-case scenario. A school with more liabilities than assets would not be able to meet all its financial obligations in a worst-case scenario.

Note: for the purposes of this measure, pension liability is excluded from the school's total liabilities.

IPCSC Annual Report 2023 FINAL

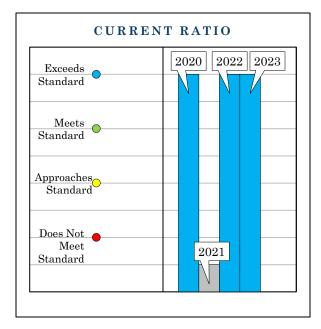
Financial Compliance

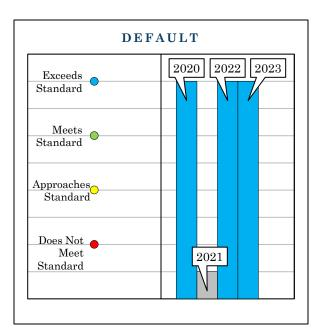
Standard Rating: Exceeds Standard			
Financial Operations	Data and/or Evidence Source		
The school's finances are managed in compliance with GAAP.	Financial Audit: 9/6/23		
Expenditures and contracts are posted online appropriately.	School's Expenditure Pages		
The school maintains compliant internal controls.	Financial Audit: 9/6/23		
The school is not operating under a Notification of Fiscal Concern.	No instances of non-compliance documented.		
The school is not operating under a Notification of Possible or Imminent Closure.	No instances of non-compliance documented.		

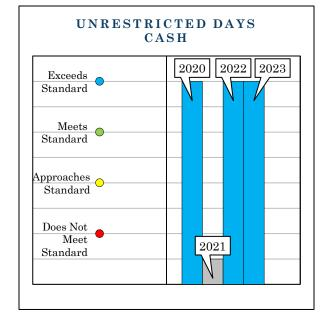
Historical Performance: Financial

The charts below provide an overview of a school's performance throughout their current (5) year certificate term. Schools are encouraged to consider how this data might be used to drive strategic planning as the school approaches its next renewal decision.

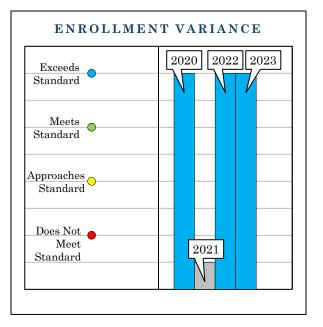
*Note: During the 2020-2021 school year financial ratings were waived by the IPCSC due to the pandemic's impact on financial data. In the charts below, you will find these years have a grayed-out rating bar.







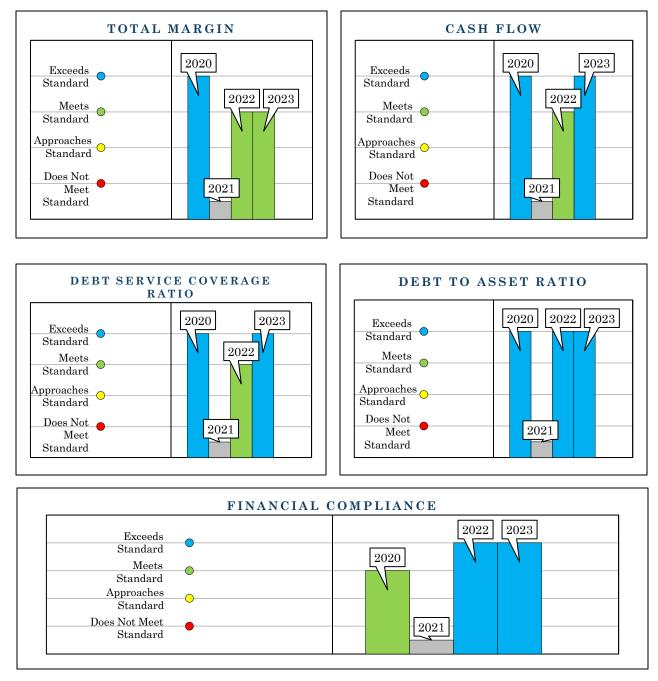




Historical Performance: Financial

The charts below provide an overview of a school's performance throughout their current (5) year certificate term. Schools are encouraged to consider how this data might be used to drive strategic planning as the school approaches its next renewal decision.

*Note: During the 2020-2021 school year financial ratings were waived by the IPCSC due to the pandemic's impact on financial data. In the charts below, you will find these years have a grayed-out rating bar.



IPCSC Annual Report 2023 FINAL

Vision Charter School

The 2022-2023 Annual Report has been prepared by the Idaho Public Charter School Commission staff.

If you have any questions or comments, please contact the IPCSC.



514 W. Jefferson, Suite 303 Boise, ID 83720 208-332-1561

pcsc@osbe.idaho.gov

IPCSC Annual Report 2023 FINAL

Vision Charter School